

SCM Capital Research Nigeria Markets

Daily Market Recap

Friday, 14 February 2025

STOCK MARKET HIGHLIGHTS				
NGX Statistics	13-Feb-25	14-Feb-25	Change %	YTD (%)
NGX All- Share Index	109,172.04	108,053.95	-1.02	4.98
Market Capitalization (N'Trn)	68.12	67.42	-1.02	7.42
Market Cap. (\$'Bn)	44.96	44.66	-0.67	
Total Value Traded (N'Bn)	9.20	13.91	51.22	
Total Value Traded (\$'Mn)	6.07	9.21	51.76	
Total Volume Traded (Mn)	427.08	478.76	12.10	
Number of Deals	16,342	15,613	-4.46	
Market Breadth	1.41x			

Sectors	13-Feb-25	14-Feb-25	Change%	YTD (%)
Banks	1,251.95	1,242.75	-0.73	14.59%
Insurance	737.50	739.67	0.29	3.02%
Consumer Goods	1,824.35	1,732.99	-5.01	0.08%
Oil and Gas	2,684.57	2,621.62	-2.34	-3.33%
Industrial Goods	3,609.28	3,636.85	0.76	1.81%

Top Gainers	Open (N)	Close (N)	Gain (N)	Gain (%)
ROYALEX	0.90	0.99	0.09	10.00%
UPDC	3.44	3.78	0.34	9.88%
TIP	3.69	4.05	0.36	9.76%
REDSTAREX	5.50	6.00	0.50	9.09%
CWG	8.10	8.70	0.60	7.41%

Top Losers	Open (N)	Close (N)	Loss (N)	Loss (%)
BUAFOODS	415.00	373.50	-41.50	-10.00%
DAARCOMM	0.77	0.70	-0.07	-9.09%
ARADEL	569.30	530.00	-39.30	-6.90%
LIVESTOCK	6.40	6.01	-0.39	-6.09%
BETAGLAS	101.00	95.20	-5.80	-5.74%

Source: NGX, SCM Capital Research

NASD OTC Snapshot				
Statistics	13-Feb-25	14-Feb-25	Change %	YTD (%)
NSI	3,210.04	3,227.53	0.54	7.49
Market Capitalization (₦'Bn)	1,818.56	1,828.47	0.54	77.61
Value Traded (₦'000)	9,640.71	108,497.60	1025.41	
Volume Traded	465,820	5,129,829	1001.25	
Deals	10	9	-10.00	

Source: NASD, SCM Capital Research

Equities

Equity Market Close Bearish :

The Equity market closed the week on bearish note as the NGX-ASI fell b 1.02% to close at 108,053.95 points, bringing the YTD return to 4.98%.

Having gained in four out of five trading sessions for the week, the A closed 2.00% higher w/w. During the week, positive performances i HONYFLOUR (+47.06%) w/w, ETERNA (+22.78%) w/w, DANGCEM (+21.8% w/w, PRESCO (+12.11%) w/w and MRS (+7.02%) w/w kept the market i the green region.

Activity level was bullish as volume and value traded advanced b 12.10% and 51.22% respectively. A total of 478.76m units of shares value at N13.91bn were exchanged in 15,613 deals. STERLINGNG led the volum charts with 88.61m units while DANGCEM led the value charts with 5.05r units of shares traded in deals worth N2.44bn.

Investors sentiments as measured by market breath (advance/declin ratio) declined from 1.59x to 1.41x, reflective of 38 gainers against 2 decliners.

OUTLOOK

This week, we expect a bullish run, supported by the earnings release.

RSI of NGX All Share Index

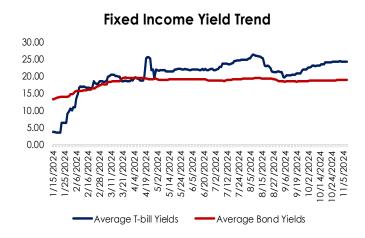




SCM Capital Research Nigeria Markets

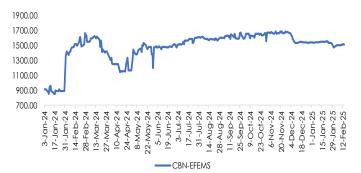
Money Market

Friday, 14 February 2025

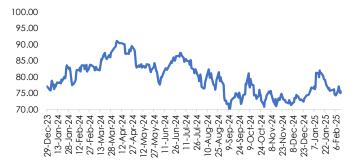


Source: NGX, SCM Capital Research

Foreign Exchange Rates Trend



Brent Crude Oil Price



Fixed income market summary	14-Feb-25	13-Feb-25	
T-bills	Current	Previous	Change(bp)
3m	21.10	21.11	0.01
6m	21.80	21.82	0.01
12m	23.13	23.14	0.01
FGN Bonds	Current	Previous	Change(bp)
3yrs	20.00	20.00	0.00 🔶
5yrs	20.86	21.61	0.75
7yrs	19.00	19.00	9.00 🔶
10yrs	20.18	20.18	0.00 🔶
FGN EuroBonds	Current	Previous	Change(bp)
3yrs	7.80	7.88	0.08
5yrs	8.72	8.77	0.05
7yrs	9.32	9.36	0.04
25yrs	10.02	10.07	0.05
FX	Current	Previous	Change(N)
CBN - EFEMS	1509.70	1515.06	5.36

Source: FMDQ, CBN, SCM Capital Research

Money Market

At the secondary NTB market, average yield fell by 1bp to close at 22.06%. The O/N rate advanced by 5bps to settle at 32.80.

Fixed Income

At the secondary Bond market, average yield fell by 4bp to settle at 19.74%.

Currency

The Naira appreciated by 0.35% at the EFEMS, to settle at N1,509.70/USD.

DISCLAIMER: This report has been issued and approved by SCM Capital Limited. The report is based upon information from various sources that we believe are reliable; however no representation is made that it is accurate or complete. While reasonable care has been taken in preparing this document, no responsibility or liability is accepted for errors of fact or for any opinion expressed herein. This document is for information purposes only. It does not constitute any offer, recommendation or solicitation to any person to enter into any trading transaction. Any investments discussed may not be suitable for all investors. This report is provided solely for the information of clients of SCM Capital Limited ("SCM Capital") who are expected to make their own investment decisions without reliance on this report. SCM Capital Limited ("SCM Capital") who are expected to make their own investment decisions without reliance on this report. SCM Capital accepts no liability whatsoever for any direct or consequential loss arising from any use of this report or its contents. This report is for private circulation only. This report may not be reproduced, distributed or published by any recipient for any purpose without prior express consent of Sterling Capital. Investments can fluctuate in price and value and the investor may get back less than was originally invested. Changes in rates of exchange may have an adverse effect on the value of the investment. Past performance is not necessarily a guide to future performance. SCM Capital is authorized and regulated by the Securities and Exchange Commission (SEC) to conduct investment banking, asset management and financial advisory services in Nigeria.



Investment Banking | Advisory Services | Asset Management | Research

CONTACT

19th Floor, Stock Exchange House, 2-4 Customs Street, Lagos

research@scmcapitalng.com | +234 -01-2802226-8

© 2024 SCM Limited. All rights reserved.