

SCM Capital Research | Nigeria | Markets

Friday, 28 February 2025

Daily Market Recap

STOCK MARKET HIGHLIGHTS				
NGX Statistics	27-Feb-25	28-Feb-25	Change %	YTD (%)
NGX All- Share Index	107,675.46	107,821.39	0.14	4.76
Market Capitalization (N'Trn)	67.10	67.19	0.14	7.06
Market Cap. (\$'Bn)	44.79	44.79	0.01	
Total Value Traded (N'Bn)	9.57	14.08	47.18	
Total Value Traded (\$'Mn)	6.38	9.38	47.00	
Total Volume Traded (Mn)	423.42	458.26	8.23	
Number of Deals	11,112	12,213	9.91	
Market Breadth	0.76x			

Sectors	27-Feb-25	28-Feb-25	Change%	YTD (%)
Banks	1,167.56	1,165.71	-0.16	7.49%
Insurance	717.22	716.28	-0.13	-0.24%
Consumer Goods	1,847.35	1,839.83	-0.41	6.25%
Oil and Gas	2,517.87	2,561.63	1.74	-5.55%
Industrial Goods	3,619.91	3,619.89	-0.00	1.34%

Top Gainers	Open (N)	Close (N)	Gain (N)	Gain (%)
AUSTINLAZ	1.90	2.09	0.19	10.00%
OANDO	52.80	58.05	5.25	9.94%
CAVERTON	2.69	2.95	0.26	9.67%
JOHNHOLT	7.28	7.98	0.70	9.62%
PZ	32.45	35.40	2.95	9.09%

Top Losers	Open (N)	Close (N)	Loss (N)	Loss (%)
REDSTAREX	7.33	6.60	-0.73	-9.96%
LEARNAFRCA	3.66	3.30	-0.36	-9.84%
MULTIVERSE	10.80	9.75	-1.05	-9.72%
CADBURY	29.10	26.30	-2.80	-9.62%
LINKASSURE	1.38	1.30	-0.08	-5.80%

Source: NGX, SCM Capital Research

NASD OTC Snapshot				
Statistics	27-Feb-25	28-Feb-25	Change %	YTD (%)
NSI	3,284.99	3,295.32	0.31	9.75
Market Capitalization (₦'Bn)	1,861.02	1,866.87	0.31	81.34
Value Traded (₦'000)	46,828.08	39,852.50	-14.90	
Volume Traded	2,072,161	1,030,568	-50.27	
Deals	15	40	166.67	

Source: NASD, SCM Capital Research

Equities

Local bourse close bullish:

The local bourse closed the week on a positive note as the NGX-ASI ros to close at 107,821.39 points, bringning the YTD return to 4.76%.

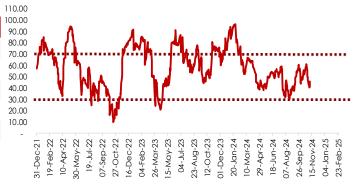
Having lost in three out of five trading sessions for the week, the ASI clilower w/w. During the week, negative performances in SUNUASSUR (-19. 12.39%), FBNH (-4.56%), WAPCO (-3.85%) and ZENITHBANK (-2.13%) we offset gains in PZ (+31.11%), IKEJAHOTEL (+10.00%) and HONYFLOUR (+4.5

Market activities showed trade turnover strenghtened relative to th session with the volume and value of transactions up by 8.23% a respectively. A total of 458.26m units of shares valued at N14.08bn were ε in 12,213 deals. ZENITHBANK led the volume and value charts with 122.1 shares traded in deals worth N5.87bn. Investors sentiments as measured breath (advance/decline ratio) declined from 1.26x to 0.76x, reflect gainers against 34 decliners.

OUTLOOK

We expect sentiments to build around fundamentally sound stocoming weeks, supported by portfolio rebalancing ahead of a earnings and dividend declarations.

RSI of NGX All Share Index

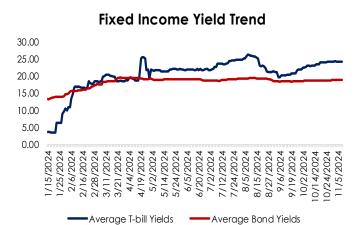




SCM Capital Research | Nigeria | Markets

Money Market

Friday, 28 February 2025

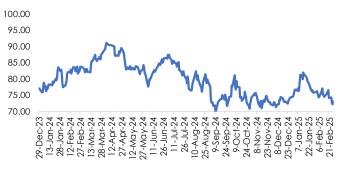


Source: NGX, SCM Capital Research

Foreign Exchange Rates Trend



Brent Crude Oil Price



Fixed income market summary	28-Feb-25	27-Feb-25	
T-bills	Current	Previous	Change(bp)
3m	19.29	19.30	₩ 0.01
6m	19.61	19.62	4 0.01
12m	21.51	21.52	4 0.01

FGN Bonds	Current	Previous	Change(bp)
3yrs	19.10	19.10	→ 0.00
5yrs	18.70	18.70	3 0.00
7yrs	18.54	18.54) 0.00
10yrs	18.44	18.51	J 0.07

FGN EuroBonds	Current	Previous	Change(bp)
3yrs	7.54	7.50	1 0.04
5yrs	8.54	8.87	4 0.33
7yrs	9.25	9.20	0.05
25yrs	9.94	9.91	0.03

FX	Current	Previous	Change(N)
CBN - EFEMS	1500.15	1498.28	1.87

Source: FMDQ, CBN, SCM Capital Research

Money Market

At the secondary NTB market, average yield rose by 6bps to close at 19.88%. The O/N rate fell by 542bps to settle at 27.33%.

Fixed Income

At the secondary Bond market, average yield declined by 13bps to settle at 18.36%.

Currency

The Naira depreciated by 0.12% at the EFEMS, to settle at N1,500.15 /USD.

DISCLAIMER: This report has been issued and approved by SCM Capital Limited. The report is based upon information from various sources that we believe are reliable; however no representation is made that it is accurate or complete. While reasonable care has been taken in preparing this document, no responsibility or liability is accepted for errors of fact or for any opinion expressed herein. This document is for information purposes only. It does not constitute any offer, recommendation or solicitation to any person to enter into any trading transaction. Any investments discussed may not be suitable for all investors. This report is provided solely for the information of clients of SCM Capital Limited ("SCM Capital") who are expected to make their own investment decisions without reliance on this report. SCM Capital accepts no liability whatsoever for any direct or consequential loss arising from any use of this report or its contents. This report is for private circulation only. This report may not be reproduced, distributed or published by any recipient for any purpose without prior express consent of Sterling Capital. Investments can fluctuate in price and value and the investmor may get back less than was originally invested. Changes in rates of exchange may have an adverse effect on the value of the investment. Past performance is not necessarily a guide to future performance. SCM Capital is authorized and regulated by the Securities and Exchange Commission (SEC) to conduct investment banking, asset management and financial advisory services in Nigeria.



Investment Banking | Advisory Services | Asset Management | Research

CONTACT

19th Floor, Stock Exchange House, 2-4 Customs Street, Lagos

research@scmcapitalng.com | +234 -01-2802226-8